# iDream Package®

Innovation, luxury, and ease are at the core of MrSteam's flagship iDream Package. All the components of an exquisite steam system combine to create the convenience and comfort of a home spa retreat.

## **BOX CONTENT**

## **IDREAM PACKAGE**

For models MS 90E to MS Super 3E

- iSteam3 Touch Control
- Matching iSteam Steamhead
- SteamLinx<sup>™</sup>
- AutoFlush®
- Condensation Pan
- AromaSteam Oil Delivery System
- ChromaSteam3 Mood Lighting System
- AudioSteam3 Sound System
- Pair of In-shower MusicTherapy® Square Speakers
- Liter Eucalyptus Oil

## **IDREAM PACKAGE 2**

For model MS Super 4E to MS Super 6E

Same as iDream Package with an additional Steamhead, AutoFlush, and Condensation Pan.

**NOTE:** When ordered with the Linear Steamhead, standard steamhead(s) are replaced with 104216 Linear Steamhead(s).









SteamLinx Mobile App









## FOR ILLUSTRATIVE PURPOSES ONLY. IMPORTANT NOTE: FOR SAFE AND TROUBLE FREE INSTALLATION

visit mrsteam.com before installation to download the Installation, Operation and Maintenance Manual or refer to the manual provided with the unit.

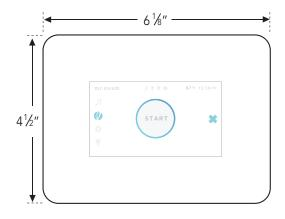
MODEL	FINISH	PROJECT INFORMATION	
i3Dream	Black	Location:	Contractor:
i3Dream2 White OPTIONS: Linear Steamhead		Architect:	Submitted By:
		Engineer:	Date:
Notes:			

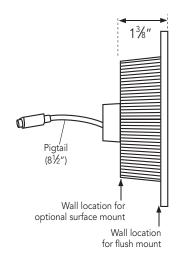
## iSteam®3

## **Box Contents:**

- iSteam3
- Owner's Manual
- Control Cable (30 ft.)
- Rough-In Box
- Steamhead
- Optional Surface
- Tube of Silicone Sealant Mount Gasket

## **Dimensional Information**





iSteam controls flush mount in the steam/shower enclosure through a 5-1/4" wide x 3-9/16" high hole. iSteam controls can also be surface mounted. They are suitable for use with SteamLinx $^{\text{m}}$  mobile app control.

iSteam controls are suitable for use inside or outside the steam/shower enclosure, featuring:

- Full color LCD touch screen
- Programmable temperature
- Programmable time
- Eight user presets
- AromaSteam, ChromaSteam3 and AudioSteam3 controls
- Passcode to prevent unintentional use of steam bath
- Includes AromaSteam Steamhead in white or black
- Compatible with SteamLinx
- Low voltage operation

The iSteam controls are designed to be installed inside or outside the steam room but is primarily installed inside the steam room. If the control is installed inside the steam room the control must be located:

- 4-5 feet above the floor
- In a location representative of the desired steam bathing temperatures near the bather seating area.
   Do not locate the control above or near the steamhead or direct steam emissions.
- On a vertical wall

The control cable length is 30 feet. Insure that the control and/ or steam generator are located accordingly. An optional 60 ft. cable is available if required, PN 104117-60. If the control is installed outside the steam room a Remote Temperature Probe Part Number MSTS must be installed inside the steam room.

## FOR ILLUSTRATIVE PURPOSES ONLY. IMPORTANT NOTE: FOR SAFE AND TROUBLE FREE INSTALLATION

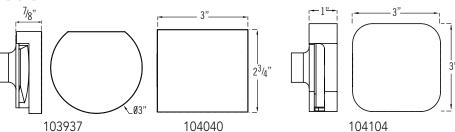
visit mrsteam.com before installation to download the Installation, Operation and Maintenance Manual or refer to the manual provided with the unit.

MODEL	FINISH	PROJECT INFORMATION		
iSteam3		Location:	Contractor:	
White	White	Architect:	Submitted By:	
		Engineer:	Date:	
Notes:				

Round 103937, Square 104040, 104104

# AromaSteam Steamhead

- Even distribution of steam while remaining cool to the touch
- No field assembly required
- No moving parts
- Integrated aromatherapy oil well for in shower use



## **Round & Square Steamhead Installation**

(½" NPT)

**IMPORTANT:** Do not disassemble steamhead. MrSteam's steam head is shipped fully assembled and requires no additional assembly.

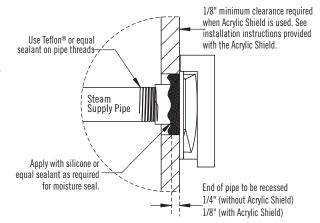
**CAUTION** Because the steamhead and direct steam emissions are very hot, locate the steamhead where incidental contact by bather with the steamhead or direct steam emission cannot occur.

**NOTE:** A 1.5" clearance hole around the steam pipe is needed to mount the steamhead.

Locate steamhead 6-12 inches above floor, except for:

- Tub/shower enclosures, install 6 inches above tub top edge.
- For enclosures with acrylic or other non-heat resistant flooring install Acrylic Shield Part Number 103938/10398SQ

**IMPORTANT NOTE:** To preserve steamhead finish, do not use wrench or other tools to tighten. DO NOT use abrasive cleansers or chemicals. Use only water with mild soap and a non-abrasive sponge.



CAUTION Consult with supplier of acrylic, fiberglass and other non-heat resistant enclosures for recommended steamhead location. Use Acrylic Shield PN 103938 / 103938SQ. See instructions provided with steam shield. (An acrylic shield is not available for the iSteam steamhead.)

<u>FOR ILLUSTRATIVE PURPOSES ONLY.</u> IMPORTANT NOTE: FOR SAFE AND TROUBLE FREE INSTALLATION visit mrsteam.com before installation to download the Installation, Operation and Maintenance Manual or refer to the manual provided with the unit.

MODEL	FINISH**	PROJECT INFORMATION
103937-Round	BB Brushed Bronze	Location:
104040-Square	BN Brushed Nickel	Architect:
<u>104104*</u>	ORB Oil Rubbed Bronze	Engineer:
	☐ PB Polished Brass	Contractor:
	SB Satin Brass	
	PC Polished Chrome	Submitted By:
	PN Polished Nickel	Date:
	RAW Custom Plating	Notes:
	BLK Black***	
	☐ WH White***	

<sup>\* 104104</sup> Steamhead is used for AirTempo, iSteam and black/white facia iTempo and iTempoPlus.

<sup>\*\*</sup> For AirTempo select black or white with a decorative finish

<sup>\*\*\*</sup>iSteam, black/white fascia iTempo and iTempoPlus are provided with matching glass face and chrome trim only.

## SteamLinx™

## **BOX CONTENT**

- SteamLinx Generator Module
- SteamLinx Router Module
- 6 foot Ethernet Cord
- Power Adapter

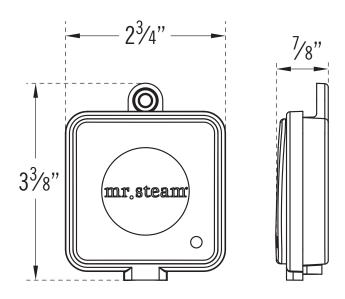
## **SteamLinx**

Introducing the latest Mobile Steam Room Technology, the SteamLinx Mobile System. SteamLinx allows for seamless control of essential steam room functionality using your smart phone or mobile device.

Included in all Dream & Butler Packages.

Works will all MrSteam Controls

App available for download from Google Play and the App Store





## FOR ILLUSTRATIVE PURPOSES ONLY.

**IMPORTANT NOTE: FOR SAFE AND TROUBLE FREE INSTALLATION** visit mrsteam.com before installation to download the Installation, Operation and Maintenance Manual or refer to the manual provided with the unit.

MODEL	PROJECT INFORMATION		
SteamLinx	Location:	Contractor:	
	Architect:	Submitted By:	
	Engineer:	Date:	

Condensation Pan

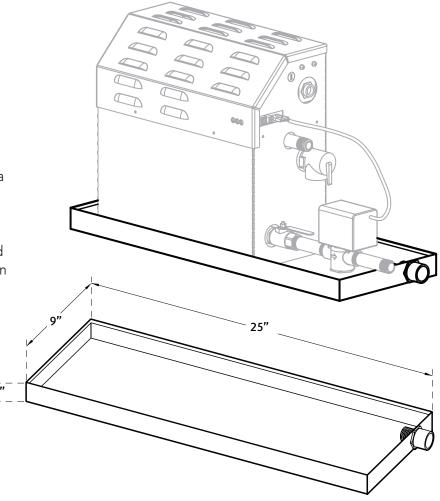
MS 103867

MrSteam strongly recommends the use of a condensation pan in the unlikely event of a plumbing leak.

Locate the condensation pan on a solid level surface and place the steam generator inside the condensation pan. Insure the steam generator is level.

All plumbing shall be performed by a qualified licensed plumber and in accordance with applicable national and local codes. Check local plumbing code for receptor, trap and vent requirements. Condensation pan drains by gravity.

The condensation pan is equipped with an integral 3/4" NPT fitting.



## FOR ILLUSTRATIVE PURPOSES ONLY. IMPORTANT NOTE: FOR SAFE AND TROUBLE FREE INSTALLATION

visit mrsteam.com before installation to download the Installation, Operation and Maintenance Manual or refer to the manual provided with the unit.

MODEL	PROJECT INFORMATION		
MS 103867	Location:	Contractor:	
	Architect:	Submitted By:	
	Engineer:	Date:	
Notes:			

## AromaSteam

#### **CONTENTS:**

- 6 feet of pressure hose
- 2 feet of suction hose
- Filter
- Atomizing Nozzle
- Installation and Operation Manual
- Electronic oil delivery system evenly infuses scent into steam
- Complete with hoses, fittings and oil atomizer
- Can be controlled directly from an iSteam® or iTempoPlus®
- AromaSteam System oils available in one-liter bottles
- The AromaSteam is rated 0.5 Amps at 120 VAC
- cULus Listed

**NOTE:** AromaSteam is for use with iSteam® or iTempoPlus® only

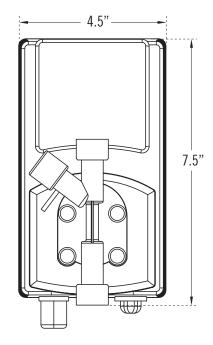
Mr. Steam offers special formulated & packaged oils for use with the AromaSteam in the following fragences:

MS OIL 1: Eucalyptus MS OIL 2: Lavender

MS OIL 3: Evergreen

MS OIL 4: Energizing Mint

MS OIL 5: Breathe



Dimensions: 7.5"W x 4.5"H x 4.5"D

Weight: 5 pounds

Motor voltage 120 VAC, 50/60 Hz

Current Draw 0.5 Amps

## FOR ILLUSTRATIVE PURPOSES ONLY. IMPORTANT NOTE: FOR SAFE AND TROUBLE FREE INSTALLATION

visit mrsteam.com or scan the QR code before installation to download the Installation, Operation and Maintenance Manual or refer to the manual provided with the unit.



MODEL	PROJECT INFORMATION		
MS AROMA	Location:	Contractor:	
	Architect:	Submitted By:	
	Engineer:	Date:	
Notes:			



# ChromaSteam3™

ChromaSteam3 is only for use with iSteam3

## **BOX CONTENTS**

The MSCHROMA3 includes all of the following:

- (1) Installation and Operation Manual
- (1) Light Fixture, LED Controller
- (1) Tube of Silicone
- (1) 30 ft. cable
- Rough-in Box

**IMPORTANT NOTE:** The ChromaSteam System is for mood lighting only and not a substitute for general illumination.

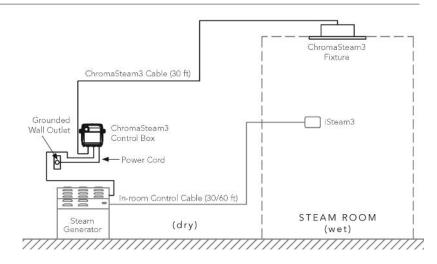
ChromaSteam3 is rated 0.4 amps at 120 VAC

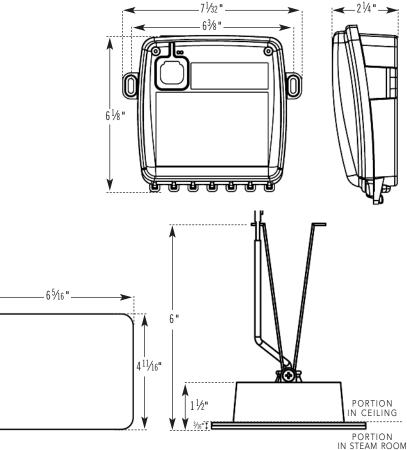
The ChromaSteam3 System allows you to select color and modes directly from the iSteam3 control. The built-in color microprocessor allows you to choose one color from the color selection wheel and set color intensity. Included low voltage power supply. Available in white or black.

For mood lighting only.

# FOR ILLUSTRATIVE PURPOSES ONLY. IMPORTANT NOTE: FOR SAFE AND TROUBLE FREE INSTALLATION visit

mrsteam.com or scan the QR code before installation to download the Installation, Operation and Maintenance Manual or refer to the manual provided with the unit.





MODEL	BEZEL COLOR	PROJECT INFORMATION		
MSCHROMA3	☐ BK Black	Location:	Contractor:	
	☐ WH White	Architect:	Submitted By:	
		Engineer:	Date:	
Notes:				

## AudioSteam & Audio@Home

The MusicTherapy® sound system is the perfect way to introduce music into your steam room or shower. The MusicTherapy is easy to install and is compatible with many audio sources such as portable music players and smart phones equipped with Bluetooth®.

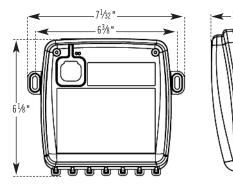
The AudioSteam can be controlled with the iSteam3 steambath control. Audio@Home is controlled by a smart phone or tablet.

Just pair your Bluetooth® device and start playing your favorite music. Digital files or internet radio from your audio device will be streamed wirelessly.

**WARNING** 

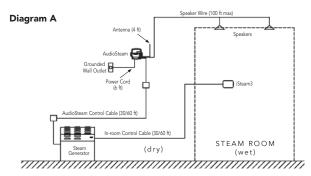
**DO NOT** connect speaker ground wires together. **DO NOT** bridge channels

#### **Dimensions**

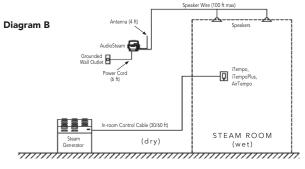


## **Control Options for the AudioSteam**

A. Operating the AudioSteam with the iSteam3 control.



**B.** Operating the AudioSteam with the iTempo, iTempoPlus and AirTempo stand-alone control.



## Locating the AudioSteam/Audio@Home

- The AudioSteam control cable is 30ft and the power cord is 6ft, ensure the and AudioSteam are located accordingly. Only Audio@Home has a 6 ft. power cord.
- Locate in a dry location where the wireless signal will not be interrupted.
- Test Bluetooth® signal before mounting AudioWizard.

### WARNING ELECTRIC SHOCK HAZARD!

To reduce the risk of fire or electric shock, do not expose this apparatus to rain or moisture. DO NOT install AudioSteam in the steam room or any location where it may become wet.

#### **Environmental Ratings**

Operating temperature: -4 °F to 140 °F Storage temperature: -22 °F to 185 °F Humidity: 70% max Water resistance: IPX5

Subwoofer output only available on AudioSteam Model MSAS3

#### Mechanical

Weight: 3.6 lb

Dimensions (W X H X D): 9.81" x 2.58" x 8.88"

#### Line Input

Input Voltage: 100-240 VAC 50-60Hz

### **Auxiliary Inputs**

Maximum number of inputs: 1

Connection Type: 1/8" (3.5mm) stereo jack

Maximum voltage: 2.2 Vpp Impedance: 100 Kohms

#### **Audio Outputs**

Max number of speakers: 4
Max number of subwoofers: 1
Audio Amplifier Type: Class D

Output Power (speaker): 25 WRMS, 50W PEAK
Output Power (subwoofer): 50 WRMS, 100W PEAK
Output Impedance (speaker): 4-8 Ohm

Output Impedance (speaker): 4-8 Ohm
Output Impedance (subwoofer): 2-4 Ohm

Harmonic Distortion (speaker): 0.015% at 1W (1KHz) Harmonic Distortion (subwoofer): 0.015% at 1W (100Hz) Frequency response (speaker): 5Hz to 20 KHz F Frequency response (subwoofer): 10Hz to 200 Hz

FOR ILLUSTRATIVE PURPOSES ONLY. IMPORTANT NOTE: FOR SAFE AND TROUBLE FREE INSTALLATION visit mrsteam.com before installation to download the Installation, Operation and Maintenance Manual or refer to the manual provided with the unit.

MODEL	PROJECT INFORMATION		
MSAS3	Location:	Contractor:	
(for use with iSteam3 only)  MSAH	Architect:	Submitted By:	
(stand alone)	Engineer:	Date:	
Notes:			

# MusicTherapy® Speakers, Round & Square

- Designed for use inside or outside the shower enclosure
- Ceiling, flush mount
- Square 7.06" x 7.06" Round: 6.5" diameter
- Two-way marine-grade speakers, polypropylene cones
- ABS frames with white powder-coated grills
- Suitable for most sources of audio input
- Rated 60W peak power with full range sound
- 30 watts RMS and 8 ohm impedance
- For use in any shower



## FOR ILLUSTRATIVE PURPOSES ONLY. IMPORTANT NOTE: FOR SAFE AND TROUBLE FREE INSTALLATION

visit mrsteam.com or scan the QR code before installation to download the Installation, Operation and Maintenance Manual or refer to the manual provided with the unit.



MODEL	SHAPE	FINISH	PROJECT INFORMATION	
MS Speakers		BK Black	Location:	Contractor:
	SQ Square	☐ WH White	Architect:	Submitted By:
			Engineer:	Date:
Notes:	1	'		